

Survey: "Twitter" Total statistics

Order details:

Responses: 200 / 200 fulfilled Ordered: March 22 2012 Completed: March 23 2012 DoubleCheckd: No

Price: \$830.00 Target Market:

Country: United States

Prequalification question: Custom question

Gender: Males and Females
Age Range: 18 - 100 years old
Income: \$0 to \$500k+
Ethnicity/Race: All

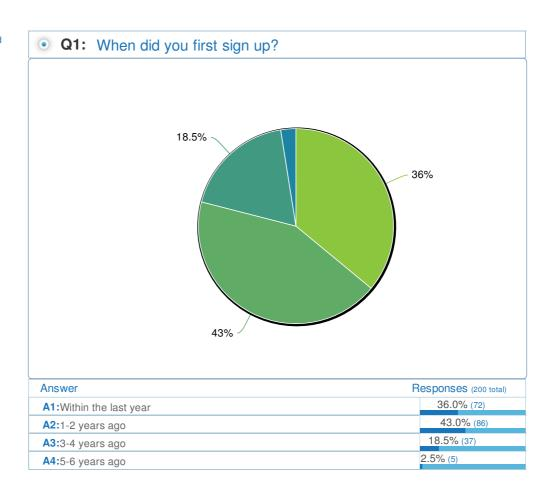
Ethnicity/Race: Al Education: All Employment: All Career: All Relationship: All Locations: All

Thanks for your business

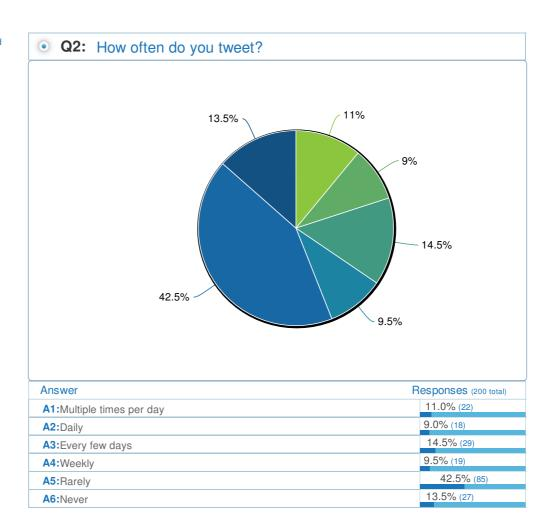


PQ: Do you have a Twitter account?	
Answer	Responses (200 total)
A1:No	EXIT
A2:Yes	Continue (200)



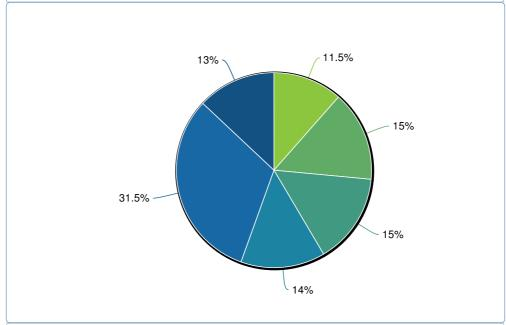








• Q3: How often do you log on to read tweets from those you follow?



Answer	Responses (200 total)
A1:Multiple times per day	11.5% (23)
A2:Daily	15.0% (30)
A3:Every few days	15.0% (30)
A4:Weekly	14.0% (28)
A5:Rarely	31.5% (63)
A6:Never	13.0% (26)



